## POSC12150A-WH-H series

12V / 1.5A Wall mounted type AC/DC adaptor



#### **■** Features:

- Universal AC input / Full range
- ErP step II / CEC level VI compliance
  - MTBF >100.000 h
- Protections: Overload / Short circuit / Over Voltage











### **ELECTRICAL SPECIFICATION**

MODEL	POSC12150A-WH-H		
OUTPUT			
Rated Voltage	12V		
Rated Current	1.5A		
Current Range	0 ÷ 1.5A		
Rated Power	18W		
Line Regulation	± 5%		
Load Regulation	± 5%		
Tolerance [3]	± 10%		
Ripple & Noise (max.) [2]	200mV <sub>P-P</sub>		
Rise Time [4]	100ms / 230VAC at 10% to 90% load		
Hold up Time (typ.)	3ms / 230VAC at full load		

INPUT	
Voltage Range	90 ÷ 264VAC
Frequency Range	47 ÷ 63Hz
Efiiciency (typ.)	85.00% - Input115/230Vac / Average(25%+50%+75%+100%)/4
AC Current (typ.)	0.6A / 230VAC
No load Power Consumption (max.)	<0.10W

PROTECTIONS	
Overload	1.8A-3A
	Auto-recovery.
Short Circuit	Type: hiccup mode, auto-recovery.
Over Voltage	Type: auto-recovery.

# POSC12150A-WH-H series



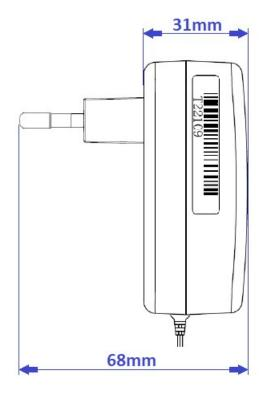
12V / 1.5A Wall mounted type AC/DC adaptor

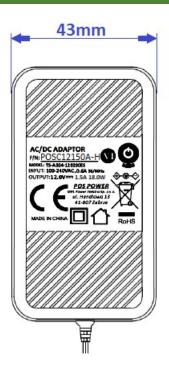
WORKING ENVIRONMENT	
Working Temperature	-5°C ÷ 40°C
Working Humidity	5 ÷ 95% RH non-condensing
Storage Temperature and Humidity	-40°C ÷ 85°C, 5 ÷ 90% RH non-condensing

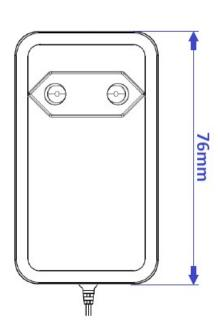
SAFETY and EMC REGULATIONS	
Safety Standards	Compliance to EN 62368
Withstand Voltage	IN/OUT: 3.6kVAC
Isolation Resistance	IN/OUT: 50MΩ/500VDC/25°C/70%
EMC Emission	Compliance to EN55032
EMC Immunity	Compliance to EN61000-4-2, -3, -4, -5
Harmonic Current	Compliance to EN61000-3-3; EN61000-3-2

OTHERS		
DC wire and plug	Wire: 22AWG*2C, length = 1500mm	Plug: 2.1/5.5mm center positive
Net Weight / Dimensions	99g / 69.4x 30.0 x 64.1mm (L x W x H)	

### MECHANICAL SPECIFICATION





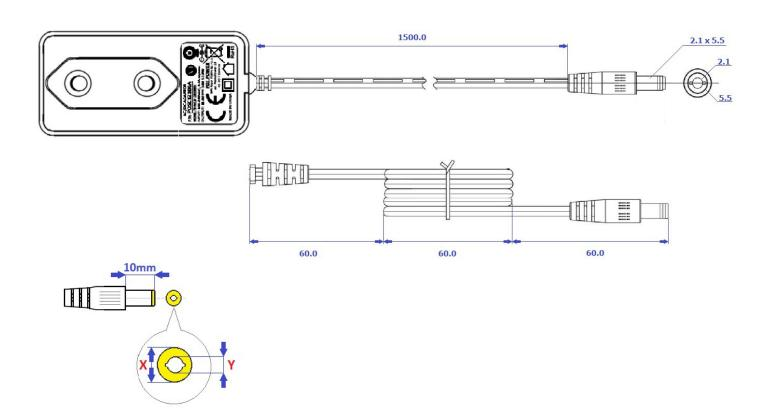


## POSC12150A-WH-H series



12V / 1.5A Wall mounted type AC/DC adaptor

#### MECHANICAL SPECIFICATION: DC wire and plug



MODEL	DC PLUG	X [mm}	Y [mm]	Polarity
POSC12150A-WH-H	5.5x2.1mm	5.5	2.1	center positive
POSC12150A-WH-H-2555	5.5x2.5mm	5.5	2.5	center positive
POSC12150A-WH-H-1335	3.5x1.3mm	3.5	1.3	center positive
POSC12150A-WH-H-1740	4.0x1.7mm	4.0	1.7	center positive
POSC12150A-WH-H-1748	4.8x1.7mm	4.8	1.7	center positive
POSC12150A-WH-H-CN	5.5x2.1mm	5.5	2.1	center negative
POSC12150A-WH-H-2555-CN	5.5x2.5mm	5.5	2.5	center negative
POSC12150A-WH-H-1335-CN	3.5x1.3mm	3.5	1.3	center negative
POSC12150A-WH-H-1740-CN	4.0x1.7mm	4.0	1.7	center negative
POSC12150A-WH-H-1748-CN	4.8x1.7mm	4.8	1.7	center negative

<sup>1.</sup> All parameters NOT specially mentioned are measured at 230VAC input, rated load and 25°C of ambient temperature.

Ripple & noise are measured at 20MHz of bandwidth by using a 12" twisted pair-wire terminated with a 0.1μF i 47μF parallel capacitor.

<sup>3.</sup> Tolerance includes set up tolerance, line regulation and load regulation.

<sup>4.</sup> Setup and rise time is measured from 0 to 90% rated output voltage.

<sup>5.</sup> Power supply is considered as component not indented to apply by end-user. Power supply meets safety and EMC standards however the final equipment with power supply must be re-quality to comply with EMC Directives.