### DHG40C600HB

=

t<sub>rr</sub>

### Sonic Fast Recovery Diode

600 V  $V_{RRM}$ = =2x20 A

preliminary

40 ns

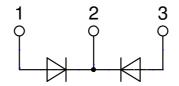
High Performance Fast Recovery Diode
Low Loss and Soft Recovery
Common Cathode

#### Part number

DHG40C600HB



Backside: cathode



#### Features / Advantages:

- Planar passivated chips
- · Very low leakage current
- Very short recovery time
- Improved thermal behaviour
- Very low Irm-values
- Very soft recovery behaviour
- Avalanche voltage rated for reliable operation
- Soft reverse recovery for low EMI/RFI
- Low Irm reduces:
- Power dissipation within the diode - Turn-on loss in the commutating switch

### **Applications:**

- Antiparallel diode for high frequency switching devices
- Antisaturation diode
- Snubber diode
- Free wheeling diode
- · Rectifiers in switch mode power supplies (SMPS)
- Uninterruptible power supplies (UPS)

#### Terms Conditions of usage:

The data contained in this product data sheet is exclusively intended for technically trained staff. The user will have to evaluate the suitability of the product for the intended application and the completeness of the product data with respect to his application. The specifications of our components may not be considered as an assurance of component characteristics. The information in the valid application- and assembly notes must be considered. Should you require product information in excess of the data given in this product data sheet or which concerns the specific application of your product, please contact your local sales office. Due to technical requirements our product may contain dangerous substances. For information on the types in question please contact your local sales office. Should you intend to use the product in aviation, in health or life endangering or life support applications, please notify. For any such application we urgently recommend

to perform joint risk and quality assessments;
the conclusion of quality agreements;

- to establish joint measures of an ongoing product survey, and that we may make delivery dependent on the realization of any such measures.

IXYS reserves the right to change limits, conditions and dimensions.

Data according to IEC 60747and per semiconductor unless otherwise specified

© 2013 IXYS all rights reserved

Package: TO-247

RoHS compliant

• Industry standard outline

• Epoxy meets UL 94V-0

# LIXYS

## DHG40C600HB

### preliminary

Fast Diode				Ratings			
Symbol	Definition	Conditions		min.	typ.	max.	Unit
V <sub>RSM</sub>	max. non-repetitive reverse blocki	ng voltage	$T_{vJ} = 25^{\circ}C$			600	V
V <sub>RRM</sub>	max. repetitive reverse blocking v	oltage	$T_{vJ} = 25^{\circ}C$			600	V
I <sub>R</sub>	reverse current, drain current	$V_{R} = 600 V$	$T_{vJ} = 25^{\circ}C$			25	μA
		$V_{R} = 600 V$	$T_{vJ} = 125^{\circ}C$			1.5	mA
V <sub>F</sub>	forward voltage drop	I <sub>F</sub> = 20 A	$T_{VJ} = 25^{\circ}C$			2.24	V
		$I_{F} = 40 \text{ A}$				3.15	V
		$I_{\rm F} = 20  {\rm A}$	T <sub>vJ</sub> = 125°C			2.19	V
		$I_{F} = 40 \text{ A}$				3.21	V
IFAV	average forward current	T <sub>c</sub> = 95°C	$T_{vJ} = 150 ^{\circ}C$			20	А
		rectangular d = 0.5					
V <sub>F0</sub>	threshold voltage		$T_{vJ} = 150 ^{\circ}C$			1.12	V
r <sub>F</sub>	slope resistance } for power in	oss calculation only				49	mΩ
<b>R</b> <sub>thJC</sub>	thermal resistance junction to case	e				0.9	K/W
R <sub>thCH</sub>	thermal resistance case to heatsir	nk			0.25		K/W
P <sub>tot</sub>	total power dissipation		$T_c = 25^{\circ}C$			140	W
I <sub>FSM</sub>	max. forward surge current	$t = 10 \text{ ms}; (50 \text{ Hz}), \text{ sine}; V_{R} = 0 \text{ V}$	$T_{vJ} = 45^{\circ}C$			150	Α
C	junction capacitance	$V_{R}$ = 400 V f = 1 MHz	$T_{VJ} = 25^{\circ}C$		12		pF
I <sub>RM</sub>	max. reverse recovery current		$T_{vJ} = 25 °C$		8		А
		$I_{\rm F} = 20  \text{A};  V_{\rm R} = 300  \text{V}$	T <sub>vJ</sub> = 125 °C		12		Α
t <sub>rr</sub>	reverse recovery time	I <sub>F</sub> = 20 A; V <sub>R</sub> = 300 V -di <sub>F</sub> /dt = 450 A/μs	$T_{VJ} = 25 ^{\circ}C$		40		ns
		)	T <sub>vJ</sub> = 125 °C		60		ns

IXYS reserves the right to change limits, conditions and dimensions.

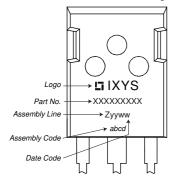


### DHG40C600HB

### preliminary

Package TO-247			Ratings			
Symbol	Definition	Conditions	min.	typ.	max.	Unit
I <sub>RMS</sub>	RMS current	per terminal 1)			70	Α
$\mathbf{T}_{v_J}$	virtual junction temperature		-55	5	150	°C
T <sub>op</sub>	operation temperature		-55	5	125	°C
T <sub>stg</sub>	storage temperature		-55	5	150	°C
Weight				6		g
M <sub>D</sub>	mounting torque		0.0	3	1.2	Nm
F <sub>c</sub>	mounting force with clip		20	)	120	Ν

### **Product Marking**



#### Part description

- D = Diode
- H = Sonic Fast Recovery Diode
- G = extreme fast
- 40 = Current Rating [A] C = Common Cathode
- 600 = Reverse Voltage [V]HB = TO-247AD (3)

Ordering	Ordering Number	Marking on Product	duct Delivery Mode		Code No.
Standard	DHG40C600HB	DHG40C600HB	Tube	30	505145

Similar Part	Package	Voltage class
DHG40C600PB	TO-220AB (3)	600

Equiva	alent Circuits for	Simulation	* on die level	T <sub>vj</sub> = 150 °C
	) Ro	Fast Diode		
V <sub>0 max</sub>	threshold voltage	1.12		V
$\mathbf{R}_{0 \text{ max}}$	slope resistance *	46		mΩ

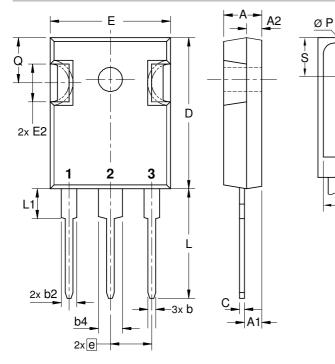
IXYS reserves the right to change limits, conditions and dimensions.

# LIXYS

## DHG40C600HB

preliminary

### Outlines TO-247



Sym.	Inches		Millim	eter
	min. max.		min.	max.
А	0.185	0.209	4.70	5.30
A1	0.087	0.102	2.21	2.59
A2	0.059	0.098	1.50	2.49
D	0.819	0.845	20.79	21.45
E	0.610	0.640	15.48	16.24
E2	0.170	0.216	4.31	5.48
е	0.215	BSC	5.46	BSC
L	0.780	0.800	19.80	20.30
L1	-	0.177	-	4.49
ØΡ	0.140	0.144	3.55	3.65
Q	0.212	0.244	5.38	6.19
S	0.242	BSC	6.14 BSC	
b	0.039	0.055	0.99	1.40
b2	0.065	0.094	1.65	2.39
b4	0.102	0.135	2.59	3.43
с	0.015	0.035	0.38	0.89
D1	0.515	-	13.07	-
D2	0.020	0.053	0.51	1.35
E1	0.530	-	13.45	-
Ø P1	-	0.29	-	7.39

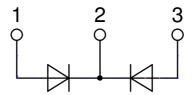
<u>D2</u>

D1

Ø P1

4

E1



IXYS reserves the right to change limits, conditions and dimensions.

### DHG40C600HB

preliminary

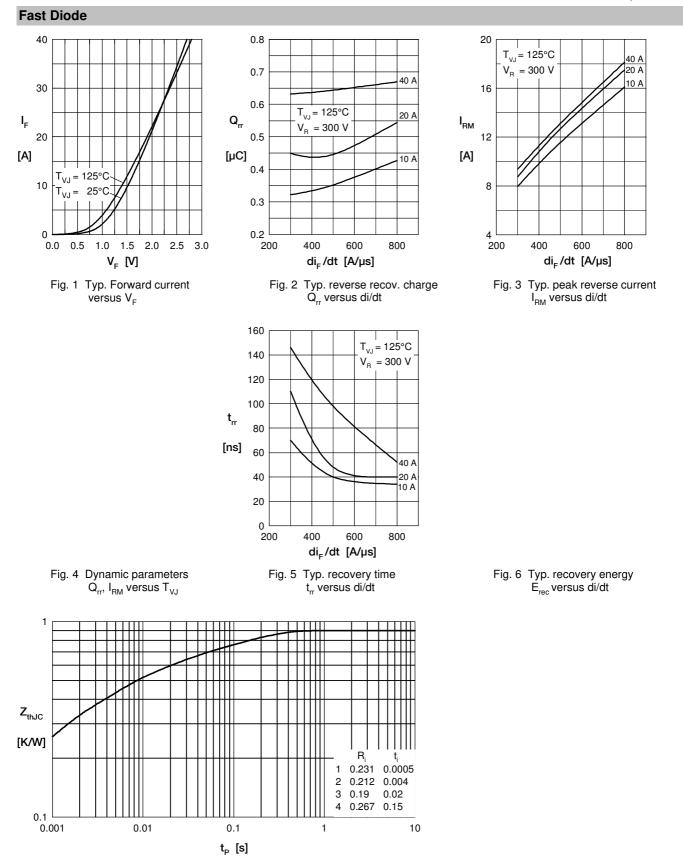


Fig. 7 Typ. transient thermal impedance junction to case

IXYS reserves the right to change limits, conditions and dimensions.