

LARISA-RZ-CLIP16

~25° diffused beam. Clip fastening for 1.6 mm thick PCB

black

TECHNICAL SPECIFICATIONS:

Dimensions 9.9 mm
Height 7.5 mm
Fastening clips

Box size

Colour

Box weight 6.6 kg

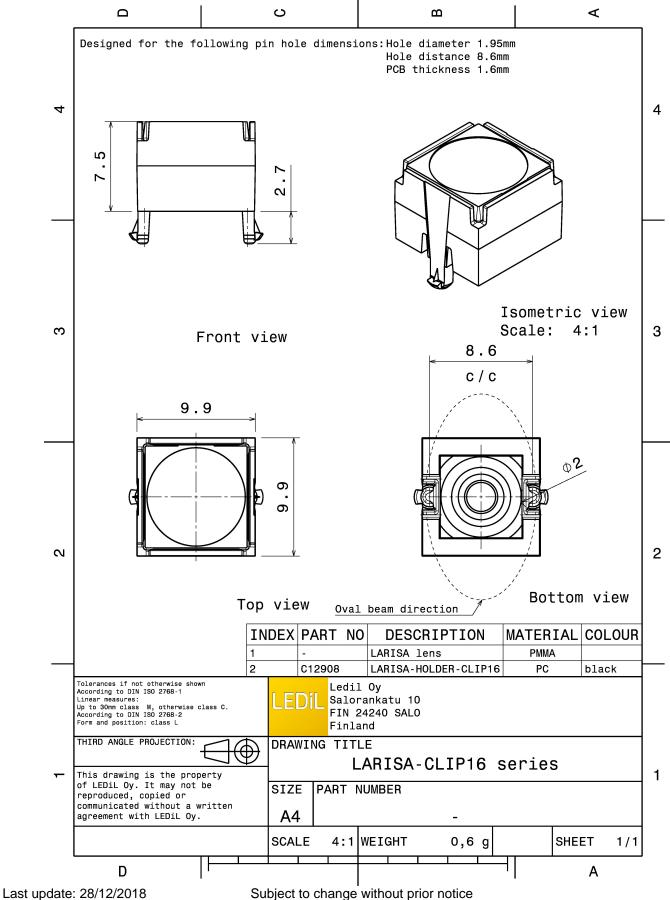
Quantity in Box 10000 pcs

ROHS compliant yes 10



MATERIAL SPECIFICATIONS:

Component	Туре	Material	Colour
LARISA-RZ	Single lens	PMMA	clear
LARISA-HOLDER-CLIP16	Holder	PC	black



PHOTOMETRIC DATA (MEASURED):

CREE 💠

LED XB-D FWHM 27.0°
Efficiency 73 % Peak intensity 2.280 cd/lm

LEDs/each optic 1
Light colour White
Required components:

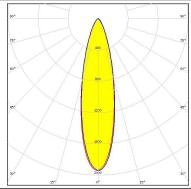


CREE \$

LED XD16
FWHM 26.0°
Efficiency 66 %
Peak intensity 1.900 cd/lm

LEDs/each optic 1
Light colour White
Required components:



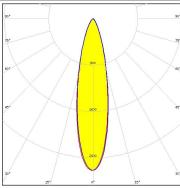


CREE ÷

LED XQ-E HD
FWHM 24.0°
Efficiency 77 %
Peak intensity 2.600 cd/lm

LEDs/each optic 1
Light colour White
Required components:





CREE 🕏

LED XQ-E HI
FWHM 22.0°
Efficiency 70 %
Peak intensity 3.300 cd/lm

LEDs/each optic 1
Light colour White
Required components:



PHOTOMETRIC DATA (MEASURED):



LED LUXEON Z **FWHM** 22.0° Efficiency 75 % Peak intensity 3.270 cd/lm LEDs/each optic 1 Light colour White



MUMILEDS

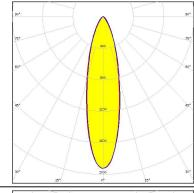
Required components:

LED LUXEON Z ES

FWHM 26.0° Efficiency 71 % Peak intensity 1.930 cd/lm

LEDs/each optic 1 White Light colour Required components:





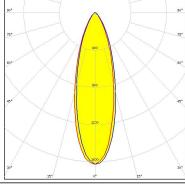
OSRAM Opto Semiconductors

LED Duris S5 (2 chip)

FWHM 32.0° Efficiency 72 % Peak intensity 1.600 cd/lm

LEDs/each optic 1 Light colour White Required components:





GENERAL INFORMATION:

NOTE: The typical beam angle will be changed by different color, chip size and chip position tolerance. The typical total beam angle is the full angle measured where the luminous intensity is half of the peak value.

MATERIALS:

As part of our continuous research and improvement processes, and to ensure the best possible quality and availability of our products, LEDiL reserves the right to change material grades without notice.

PRODUCT DATA USER AGREEMENT AND DISCLAIMER:

The measured data in the provided downloadable LEDiL Product Datasheets and Mechanical 2D-Drawings is rounded and provided as reference for planning. LEDiL Oy's optical specifications have been verified by conducting performance testing of the products in accordance with the company's quality system. The reported data are averaged results of multiple measurements with typical variation. LEDiL Oy reserves the right to without prior notification make changes and improvements to its products.

LEDiL Oy assumes neither warranty, nor guarantee nor any other liability of any kind for the contents and correctness of the provided data. The provided data has been generated with highest diligence but the provided data may in reality not represent the complete possible variation range of all intrinsic parameters. Therefore, in certain cases a deviation from the provided data could occur.

LEDiL Oy reserves the right to undertake technical changes of its products without further notification which could lead to changes in the provided data. LEDiL Oy assumes no liability of any kind for the possible deviation from any provided data or any other damage resulting from the usage of the provided data.

The user agrees to this disclaimer and user agreement with the download or usage of the provided files.

LEDiL Oy

Joensuunkatu 13 FI-24240 SALO Finland

LEDiL Inc.

228 West Page Street Suite D Sycamore IL 60178 USA

Local sales and technical support

www.ledil.com/ where_to_buy

Shipping locations

Salo, Finland Hong Kong, China

Distribution Partners

www.ledil.com/ where_to_buy